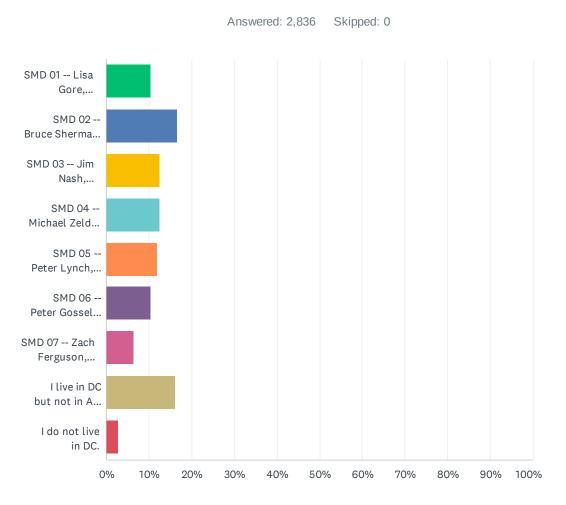
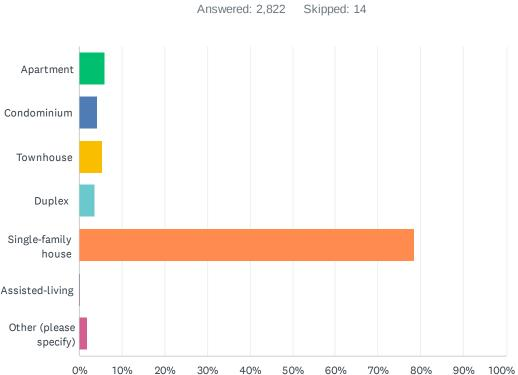
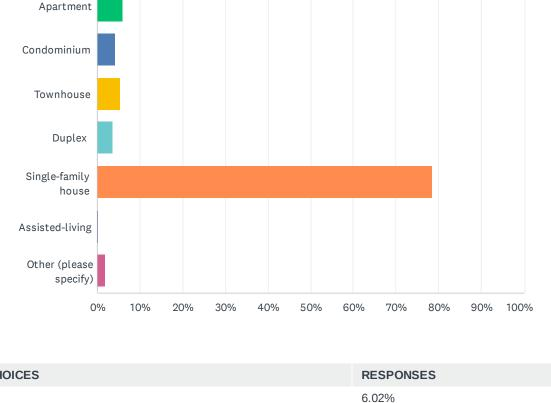
# Q1 Which ANC 3/4G Single Member District (SMD) do you live in? If you don't know, use this link and enter your address in the box at the upper left; your Commissioner's name and SMD will pop up.



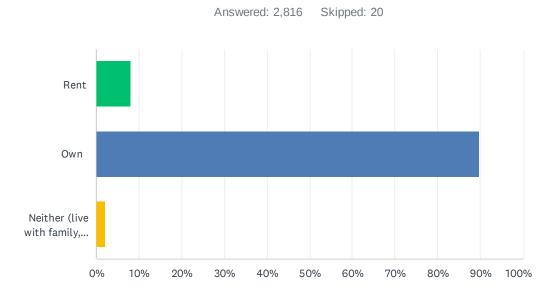
| ANSWER CHOICES                      | RESPONSES |       |
|-------------------------------------|-----------|-------|
| SMD 01 Lisa Gore, Commissioner      | 10.47%    | 297   |
| SMD 02 Bruce Sherman, Commissioner  | 16.57%    | 470   |
| SMD 03 Jim Nash, Commissioner       | 12.62%    | 358   |
| SMD 04 Michael Zeldin, Commissioner | 12.59%    | 357   |
| SMD 05 Peter Lynch, Commissioner    | 11.88%    | 337   |
| SMD 06 Peter Gosselin, Commissioner | 10.37%    | 294   |
| SMD 07 Zach Ferguson, Commissioner  | 6.49%     | 184   |
| I live in DC but not in ANC 3/4G.   | 16.18%    | 459   |
| I do not live in DC.                | 2.82%     | 80    |
| TOTAL                               |           | 2,836 |





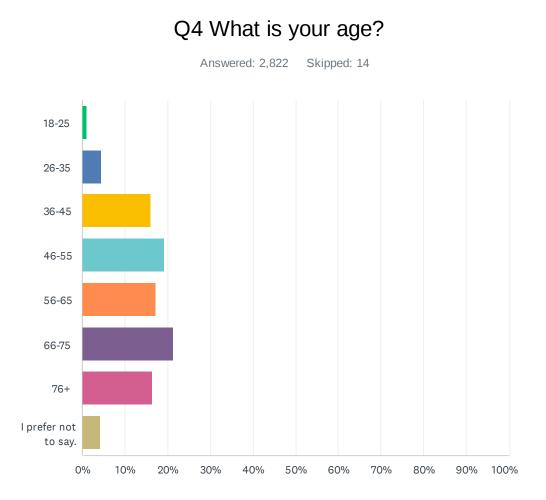
### Q2 In which type of housing do you currently live?

| ANSWER CHOICES         | RESPONSES  |     |
|------------------------|------------|-----|
| Apartment              | 6.02%      | 170 |
| Condominium            | 4.29%      | 121 |
| Townhouse              | 5.39%      | 152 |
| Duplex                 | 3.54%      | 100 |
| Single-family house    | 78.49% 2,2 | 215 |
| Assisted-living        | 0.25%      | 7   |
| Other (please specify) | 2.02%      | 57  |
| TOTAL                  | 2,8        | 822 |



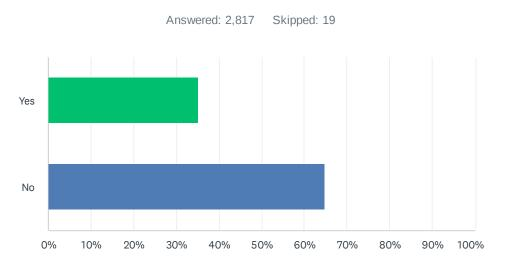
### Q3 Do you own or rent your home?

| ANSWER CHOICES                            | RESPONSES |       |
|---|-----------|-------|
| Rent                                      | 8.17%     | 230   |
| Own                                       | 89.74%    | 2,527 |
| Neither (live with family, friends, etc.) | 2.10%     | 59    |
| TOTAL                                     |           | 2,816 |

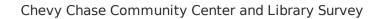


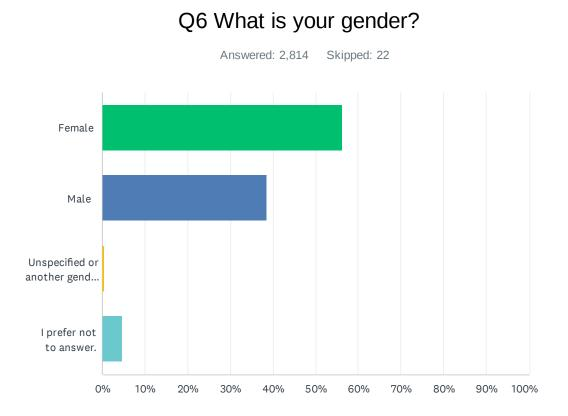
| ANSWER CHOICES       | RESPONSES |   |
|----------------------|-----------|---|
| 18-25                | 1.03% 2   | 9 |
| 26-35                | 4.46% 12  | 6 |
| 36-45                | 15.98% 45 | 1 |
| 46-55                | 19.24% 54 | 3 |
| 56-65                | 17.36% 49 | 0 |
| 66-75                | 21.23% 59 | 9 |
| 76+                  | 16.51% 46 | 6 |
| I prefer not to say. | 4.18% 11  | 8 |
| TOTAL                | 2,82      | 2 |

### Q5 Do you have children aged 18 or under living with you?



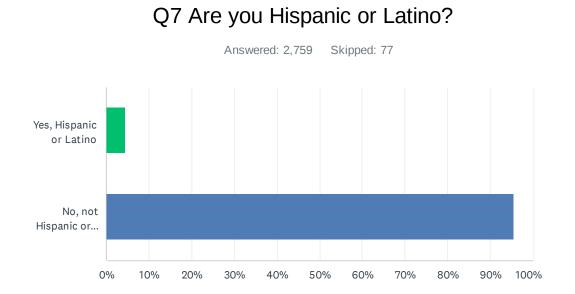
| ANSWER CHOICES | RESPONSES |       |
|----------------|-----------|-------|
| Yes            | 35.18%    | 991   |
| No             | 64.82%    | 1,826 |
| TOTAL          |           | 2,817 |



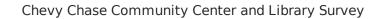


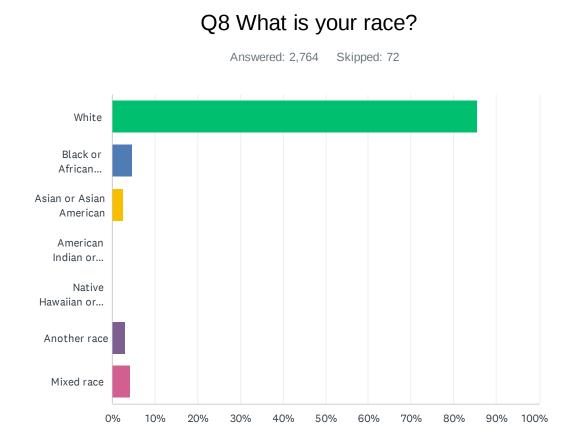
| ANSWER CHOICES                         | RESPONSES |       |
|--|-----------|-------|
| Female                                 | 56.29%    | 1,584 |
| Male                                   | 38.59%    | 1,086 |
| Unspecified or another gender identity | 0.39%     | 11    |
| I prefer not to answer.                | 4.73%     | 133   |
| TOTAL                                  |           | 2,814 |





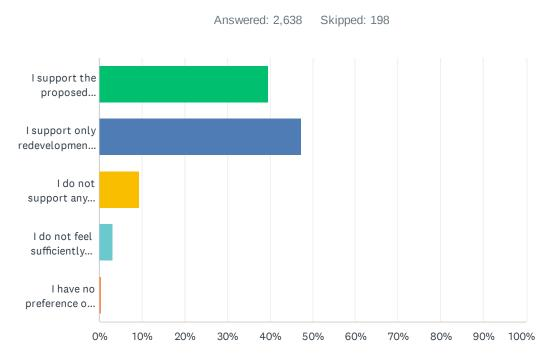
| ANSWER CHOICES             | RESPONSES |       |
|----------------------------|-----------|-------|
| Yes, Hispanic or Latino    | 4.42%     | 122   |
| No, not Hispanic or Latino | 95.58%    | 2,637 |
| TOTAL                      |           | 2,759 |





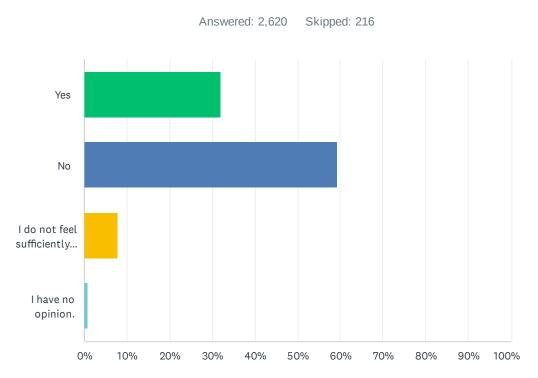
| ANSWER CHOICES                            | RESPONSES |       |
|---|-----------|-------|
| White                                     | 85.42%    | 2,361 |
| Black or African American                 | 4.67%     | 129   |
| Asian or Asian American                   | 2.57%     | 71    |
| American Indian or Alaska Native          | 0.07%     | 2     |
| Native Hawaiian or other Pacific Islander | 0.07%     | 2     |
| Another race                              | 3.04%     | 84    |
| Mixed race                                | 4.16%     | 115   |
| TOTAL                                     |           | 2,764 |

### Q9 The DC government is proposing to redevelop the Chevy Chase Community Center and Library site to construct new facilities with housing, including affordable housing. Which response below best expresses your view about the initiative?



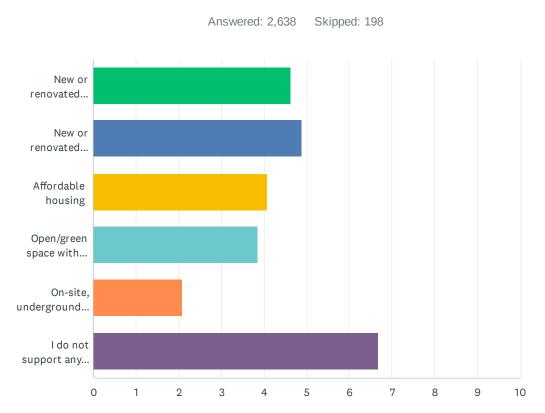
| ANSWER CHOICES  | RESPO  | DNSES |
|---|--------|-------|
| I support the proposed redevelopment of the Community Center and Library site to construct new facilities with housing, including affordable housing. | 39.69% | 1,047 |
| I support only redevelopment of the Community Center and Library, including the option of renovating the existing facilities.                         | 47.27% | 1,247 |
| I do not support any redevelopment of the site.   | 9.36%  | 247   |
| I do not feel sufficiently informed to have a view.   | 3.30%  | 87    |
| I have no preference on redevelopment of the site.  | 0.38%  | 10    |
| TOTAL   |        | 2,638 |

Q10 The Community Center and Library site is public land. To create affordable housing on public land, by law DC must declare at least a portion of the property no longer needed for public use. It would then sell or lease the portion to a private developer (for-profit or nonprofit) to carry out the project, including housing. Do you support this?



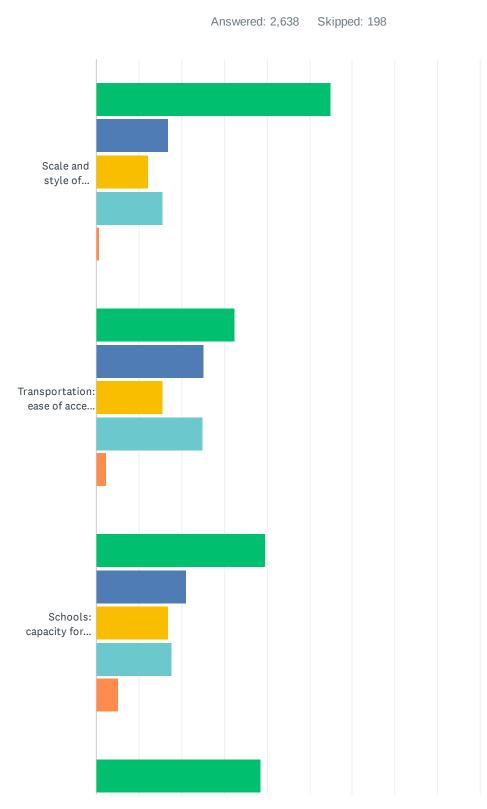
| ANSWER CHOICES                                      | RESPONSES |       |
|---|-----------|-------|
| Yes   | 31.95%    | 837   |
| No  | 59.20%    | 1,551 |
| I do not feel sufficiently informed to have a view. | 7.94%     | 208   |
| I have no opinion.                                  | 0.92%     | 24    |
| TOTAL   |           | 2,620 |

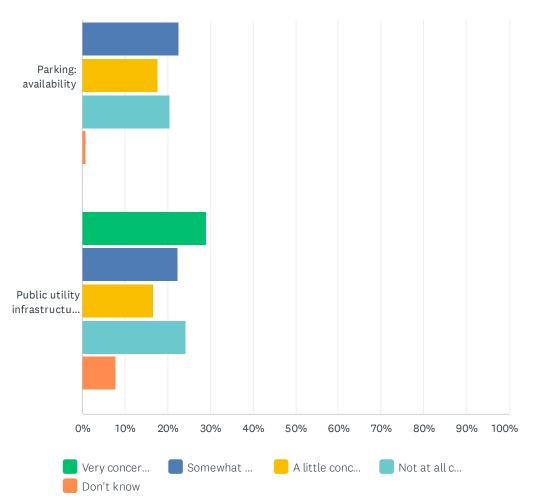
Q11 If you had 15 points to give to the primary elements of a redeveloped Community Center and Library site, how would you allocate them? You can distribute the allocations however you prefer, but the total should not exceed 15. (If you no not support any redevelopment of the site, allocate all 15 points to that response.)



| ANSWER CHOICES                                  | AVERAGE NUMBER | TOTAL NUMBER | RESPONSES |
|---|----------------|--------------|-----------|
| New or renovated Community Center               | 5              | 10,581       | 2,286     |
| New or renovated library                        | 5              | 11,256       | 2,310     |
| Affordable housing                              | 4              | 5,536        | 1,357     |
| Open/green space with recreational facilities   | 4              | 7,475        | 1,934     |
| On-site, underground parking                    | 2              | 2,156        | 1,031     |
| I do not support any redevelopment of the site. | 7              | 2,566        | 384       |
| Total Respondents: 2,638                        |                |              |           |

Q12 The proposed redevelopment anticipates various public benefits: fostering social and racial equity, easing a District-wide housing shortage, enhancing neighborhood vitality, etc. At the same time, there are issues associated with any redevelopment. How concerned are you about the following?

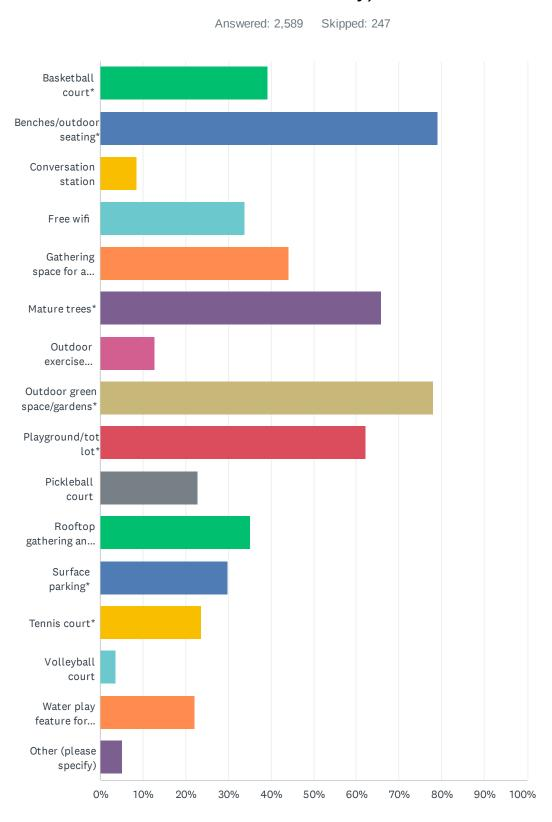




#### Chevy Chase Community Center and Library Survey

|   | VERY<br>CONCERNED | SOMEWHAT<br>CONCERNED | A LITTLE<br>CONCERNED | NOT AT ALL<br>CONCERNED | DON'T<br>KNOW | TOTAL<br>RESPONDENTS |
|---|-------------------|-----------------------|-----------------------|-------------------------|---------------|----------------------|
| Scale and style of development:<br>consistency with neighborhood<br>architecture and feel | 55.00%<br>1,451   | 16.83%<br>444         | 12.21%<br>322         | 15.62%<br>412           | 0.68%<br>18   | 2,638                |
| Transportation: ease of access to public transportation                                   | 32.49%<br>857     | 25.09%<br>662         | 15.54%<br>410         | 24.94%<br>658           | 2.31%<br>61   | 2,638                |
| Schools: capacity for additional students at multiple grade levels                        | 39.65%<br>1,046   | 21.15%<br>558         | 16.76%<br>442         | 17.63%<br>465           | 5.12%<br>135  | 2,638                |
| Parking: availability   | 38.63%<br>1,019   | 22.52%<br>594         | 17.70%<br>467         | 20.51%<br>541           | 0.91%<br>24   | 2,638                |
| Public utility infrastructure: water and sewer systems, electrical grid                   | 29.04%<br>766     | 22.33%<br>589         | 16.68%<br>440         | 24.30%<br>641           | 7.92%<br>209  | 2,638                |

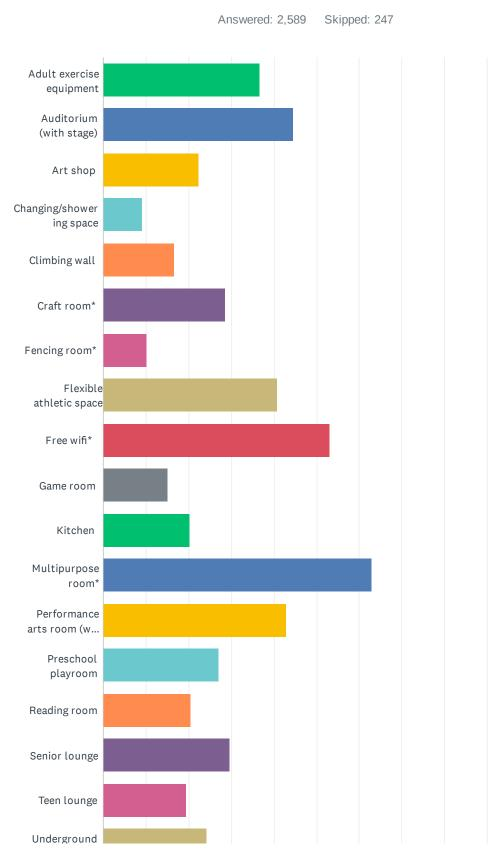
# Q13 Which outdoor amenities would you most like to have in a new (or renovated) Community Center? Check up to seven. (\* below denotes current amenity)



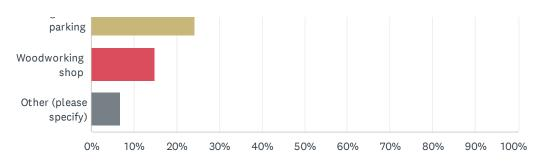
#### Chevy Chase Community Center and Library Survey

| ANSWER CHOICES                    | RESPONSES |       |
|-----------------------------------|-----------|-------|
| Basketball court*                 | 39.28%    | 1,017 |
| Benches/outdoor seating*          | 79.07%    | 2,047 |
| Conversation station              | 8.50%     | 220   |
| Free wifi                         | 33.84%    | 876   |
| Gathering space for a program*    | 44.23%    | 1,145 |
| Mature trees*                     | 65.93%    | 1,707 |
| Outdoor exercise equipment        | 12.71%    | 329   |
| Outdoor green space/gardens*      | 78.02%    | 2,020 |
| Playground/tot lot*               | 62.26%    | 1,612 |
| Pickleball court                  | 22.83%    | 591   |
| Rooftop gathering and event space | 35.11%    | 909   |
| Surface parking*                  | 29.86%    | 773   |
| Tennis court*                     | 23.68%    | 613   |
| Volleyball court                  | 3.67%     | 95    |
| Water play feature for children   | 22.21%    | 575   |
| Other (please specify)            | 5.18%     | 134   |
| Total Respondents: 2,589          |           |       |

# Q14 Which indoor amenities would you most like to have in a new (or renovated) Community Center? Check up to seven. (\* below denotes current amenity).

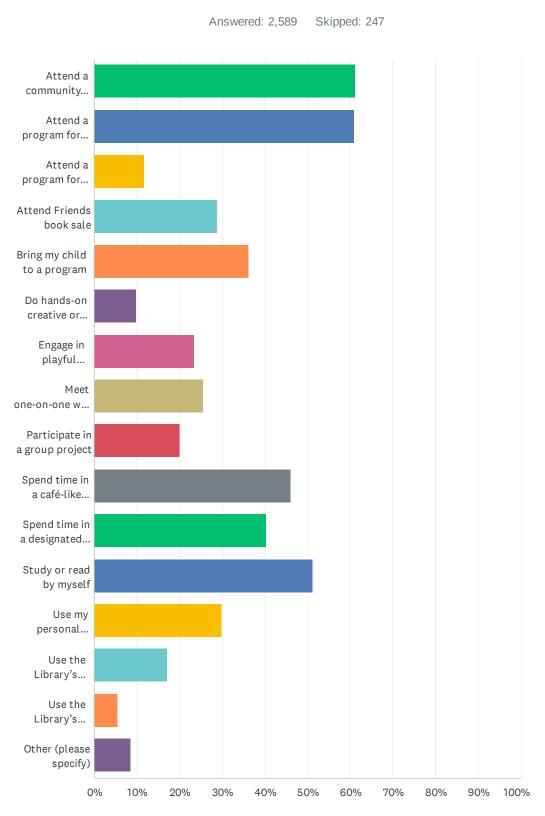


#### Chevy Chase Community Center and Library Survey



| ANSWER CHOICES                                    | RESPONSES |       |
|---|-----------|-------|
| Adult exercise equipment                          | 36.77%    | 952   |
| Auditorium (with stage)                           | 44.50%    | 1,152 |
| Art shop  | 22.33%    | 578   |
| Changing/showering space                          | 9.19%     | 238   |
| Climbing wall                                     | 16.65%    | 431   |
| Craft room*                                       | 28.54%    | 739   |
| Fencing room*                                     | 10.31%    | 267   |
| Flexible athletic space                           | 40.71%    | 1,054 |
| Free wifi*  | 52.99%    | 1,372 |
| Game room   | 15.14%    | 392   |
| Kitchen   | 20.32%    | 526   |
| Multipurpose room*                                | 62.80%    | 1,626 |
| Performance arts room (with wooden ballet floor)* | 42.80%    | 1,108 |
| Preschool playroom                                | 27.15%    | 703   |
| Reading room                                      | 20.47%    | 530   |
| Senior lounge                                     | 29.74%    | 770   |
| Teen lounge                                       | 19.35%    | 501   |
| Underground parking                               | 24.30%    | 629   |
| Woodworking shop                                  | 14.95%    | 387   |
| Other (please specify)                            | 6.84%     | 177   |
| Total Respondents: 2,589                          |           |       |

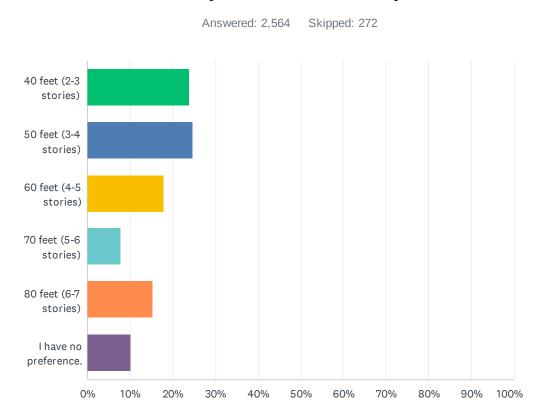
# Q15 The design features for a new (or renovated) Library would depend on your use. How do you envision using a redesigned library (in addition to checking out a book)? Check up to seven.



#### Chevy Chase Community Center and Library Survey

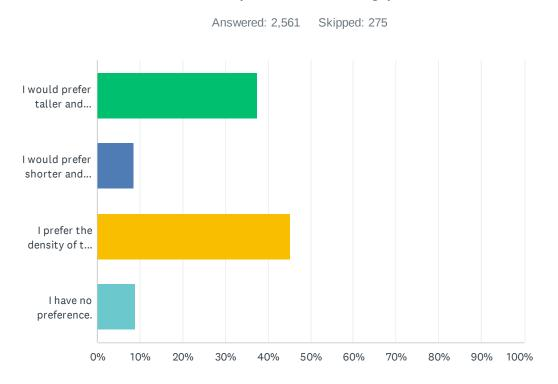
| ANSWER CHOICES   | RESPONSES |       |
|--|-----------|-------|
| Attend a community meeting                                 | 61.10%    | 1,582 |
| Attend a program for adults                                | 60.99%    | 1,579 |
| Attend a program for teens                                 | 11.70%    | 303   |
| Attend Friends book sale                                   | 28.78%    | 745   |
| Bring my child to a program                                | 36.23%    | 938   |
| Do hands-on creative or productive activities by myself    | 9.85%     | 255   |
| Engage in playful learning with my child                   | 23.45%    | 607   |
| Meet one-on-one with a colleague or tutor for focused work | 25.69%    | 665   |
| Participate in a group project                             | 20.12%    | 521   |
| Spend time in a café-like conversational space             | 45.96%    | 1,190 |
| Spend time in a designated quiet reading room              | 40.32%    | 1,044 |
| Study or read by myself                                    | 51.18%    | 1,325 |
| Use my personal computer                                   | 29.86%    | 773   |
| Use the Library's computer desktop                         | 17.15%    | 444   |
| Use the Library's laptop                                   | 5.52%     | 143   |
| Other (please specify)                                     | 8.50%     | 220   |
| Total Respondents: 2,589                                   |           |       |

# Q16 What is the maximum building height you would support for the Community Center and Library site?



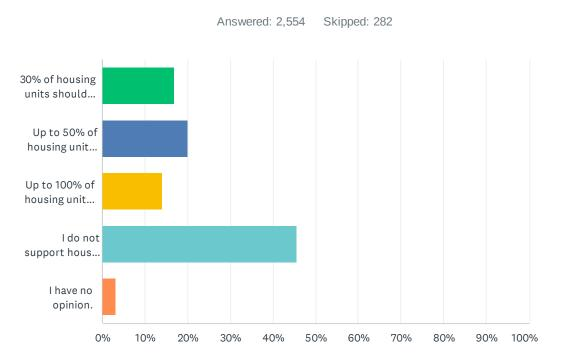
| ANSWER CHOICES        | RESPONSES  |
|-----------------------|------------|
| 40 feet (2-3 stories) | 23.91% 613 |
| 50 feet (3-4 stories) | 24.73% 634 |
| 60 feet (4-5 stories) | 17.98% 461 |
| 70 feet (5-6 stories) | 7.88% 202  |
| 80 feet (6-7 stories) | 15.33% 393 |
| I have no preference. | 10.18% 261 |
| TOTAL                 | 2,564      |

# Q17 As to the density of the site, which would you prefer? (Trade-offs are inevitable in redeveloping the Community Center and Library site to incorporate housing.)



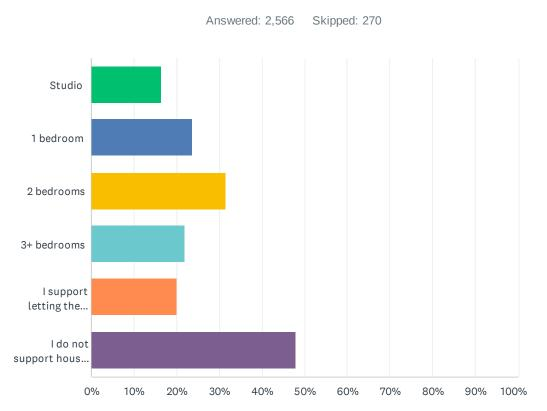
| ANSWER CHOICES   | RESPONSES |       |
|--|-----------|-------|
| I would prefer taller and narrower buildings with more open/green space.     | 37.45%    | 959   |
| I would prefer shorter and wider buildings with less open/green space.       | 8.55%     | 219   |
| I prefer the density of the Community Center and Library site just as it is. | 45.14%    | 1,156 |
| I have no preference.  | 8.86%     | 227   |
| TOTAL  |           | 2,561 |

### Q18 If the Community Center and Library site is redeveloped with housing, how much of the housing do you believe should be affordable? As noted, the City has indicated 30% would be the minimum.



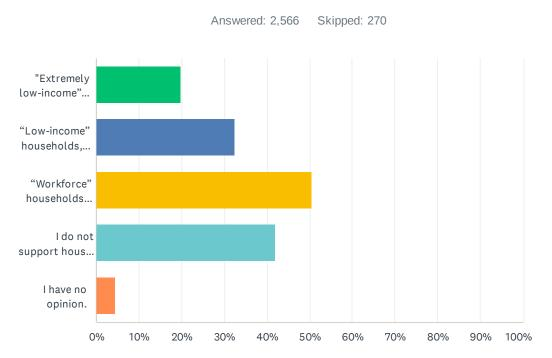
| ANSWER CHOICES   | RESPONSES |       |
|--|-----------|-------|
| 30% of housing units should be affordable.                         | 16.84%    | 430   |
| Up to 50% of housing units should be affordable.                   | 20.09%    | 513   |
| Up to 100% of housing units should be affordable.                  | 14.13%    | 361   |
| I do not support housing at the Community Center and Library site. | 45.69%    | 1,167 |
| I have no opinion.   | 3.25%     | 83    |
| TOTAL  |           | 2,554 |

Q19 What are your preferences for the types of affordable housing units for the proposed redevelopment of the Community Center and Library site? Note: Affordable housing in the District is open to individuals and families alike. However, the mix of housing units will determine relative availability. (Check all that apply.)



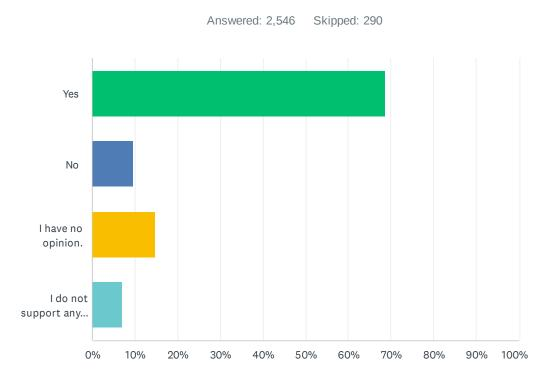
| ANSWER CHOICES   | RESPONSES |       |
|--|-----------|-------|
| Studio   | 16.45%    | 422   |
| 1 bedroom  | 23.58%    | 605   |
| 2 bedrooms   | 31.61%    | 811   |
| 3+ bedrooms  | 21.98%    | 564   |
| I support letting the developer decide the types of housing units based on market factors. | 20.15%    | 517   |
| I do not support housing at the Community Center and Library site.                         | 48.01%    | 1,232 |
| Total Respondents: 2,566   |           |       |

Q20 If the Community Center and Library site is redeveloped with affordable housing, which in your view should be the primary populations served? As noted above, the median family income in the DC area is \$152,100 for a family of four and \$106,400 for a single-person household. (Check all that apply).



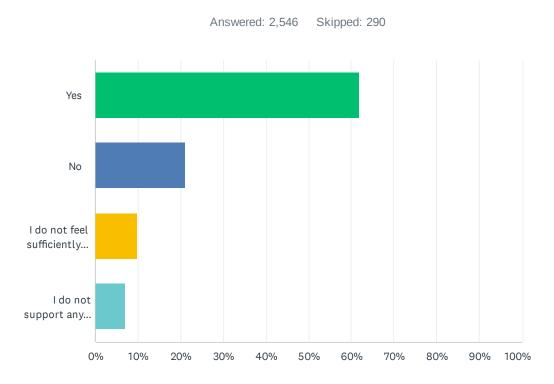
| ANSWER CHOICES   | RESPOR | NSES  |
|--|--------|-------|
| "Extremely low-income" households, earning up to 30% of median family income.  | 19.80% | 508   |
| "Low-income" households, earning up to 50% of median family income.  | 32.46% | 833   |
| "Workforce" households (including teachers, firefighters, police officers), earning up to 80% of median family income. | 50.51% | 1,296 |
| I do not support housing at the Community Center and Library site.   | 42.05% | 1,079 |
| I have no opinion.   | 4.56%  | 117   |
| Total Respondents: 2,566   |        |       |

Q21 The existing Community Center includes offices for the Advisory Neighborhood Commission. A new or renovated Community Center could include these offices as well as space for other non-commercial community groups. Do you believe providing space for such organizations would be appropriate?



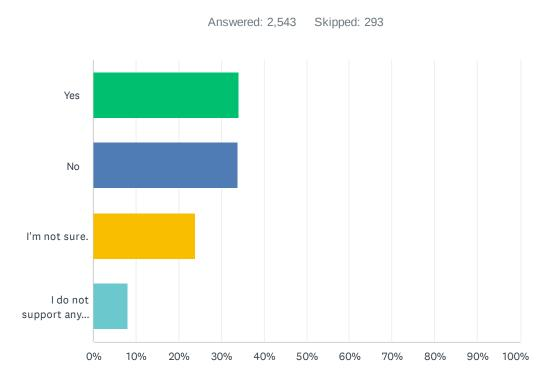
| ANSWER CHOICES   | RESPONSES |       |
|--|-----------|-------|
| Yes  | 68.74%    | 1,750 |
| No   | 9.51%     | 242   |
| I have no opinion.   | 14.81%    | 377   |
| I do not support any redevelopment of the Community Center and Library site. | 6.95%     | 177   |
| TOTAL  |           | 2,546 |

## Q22 A new or renovated Community Center could also include limited retail such as a café. Would you support this?



| ANSWER CHOICES   | RESPONSES |       |
|--|-----------|-------|
| Yes  | 61.90%    | 1,576 |
| No   | 21.09%    | 537   |
| I do not feel sufficiently informed to have a view.                          | 9.90%     | 252   |
| I do not support any redevelopment of the Community Center and Library site. | 7.11%     | 181   |
| TOTAL  |           | 2,546 |

## Q23 If underground parking were provided at the Community Center and Library site, would you use it?



| ANSWER CHOICES   | RESPONSES |       |
|--|-----------|-------|
| Yes  | 34.09%    | 867   |
| No   | 33.98%    | 864   |
| I'm not sure.  | 23.79%    | 605   |
| I do not support any redevelopment of the Community Center and Library site. | 8.14%     | 207   |
| TOTAL  |           | 2,543 |

Q24 Finally, is there an issue you feel is important that we did not ask about, or do you have a comment you wish to make? (100 character limit)

Answered: 1,124 Skipped: 1,712