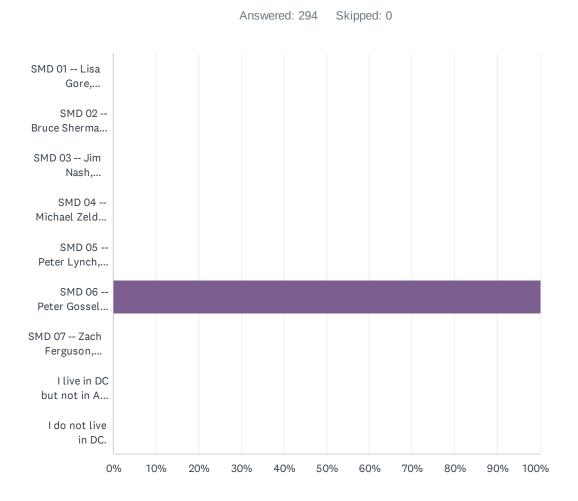
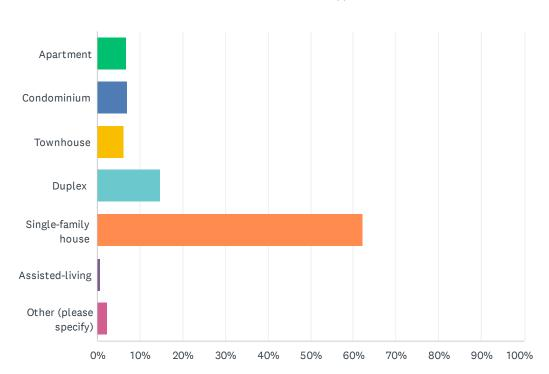
Q1 Which ANC 3/4G Single Member District (SMD) do you live in? If you don't know, use this link and enter your address in the box at the upper left; your Commissioner's name and SMD will pop up.



ANSWER CHOICES	RESPONSES	
SMD 01 Lisa Gore, Commissioner	0.00%	0
SMD 02 Bruce Sherman, Commissioner	0.00%	0
SMD 03 Jim Nash, Commissioner	0.00%	0
SMD 04 Michael Zeldin, Commissioner	0.00%	0
SMD 05 Peter Lynch, Commissioner	0.00%	0
SMD 06 Peter Gosselin, Commissioner	100.00%	294
SMD 07 Zach Ferguson, Commissioner	0.00%	0
I live in DC but not in ANC 3/4G.	0.00%	0
I do not live in DC.	0.00%	0
TOTAL		294

Q2 In which type of housing do you currently live?

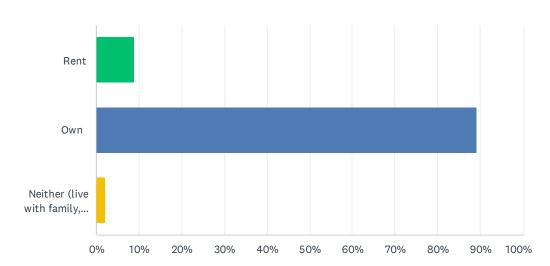




ANSWER CHOICES	RESPONSES	
Apartment	6.80%	20
Condominium	7.14%	21
Townhouse	6.12%	18
Duplex	14.63%	43
Single-family house	62.24%	83
Assisted-living	0.68%	2
Other (please specify)	2.38%	7
TOTAL	29	94

Q3 Do you own or rent your home?

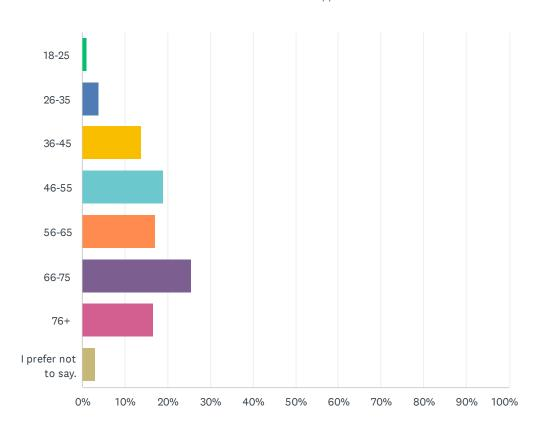
Answered: 292 Skipped: 2



ANSWER CHOICES	RESPONSES	
Rent	8.90%	26
Own	89.04%	260
Neither (live with family, friends, etc.)	2.05%	6
TOTAL		292

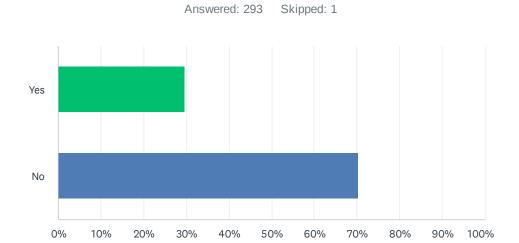
Q4 What is your age?

Answered: 294 Skipped: 0



ANSWER CHOICES	RESPONSES	
18-25	1.02%	3
26-35	3.74%	11
36-45	13.95%	41
46-55	19.05%	56
56-65	17.01%	50
66-75	25.51%	75
76+	16.67%	49
I prefer not to say.	3.06%	9
TOTAL		294

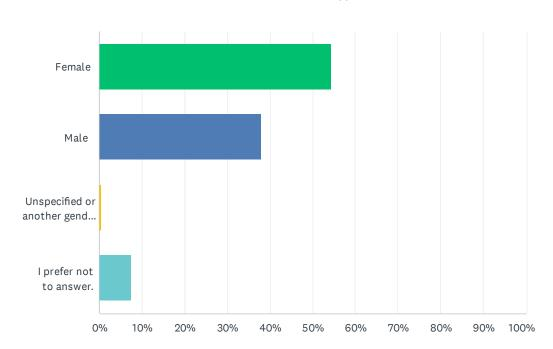
Q5 Do you have children aged 18 or under living with you?



ANSWER CHOICES	RESPONSES	
Yes	29.69%	87
No	70.31%	206
TOTAL		293

Q6 What is your gender?

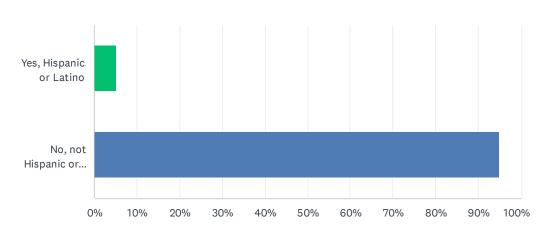
Answered: 293 Skipped: 1



ANSWER CHOICES	RESPONSES	
Female	54.27%	159
Male	37.88%	111
Unspecified or another gender identity	0.34%	1
I prefer not to answer.	7.51%	22
TOTAL		293

Q7 Are you Hispanic or Latino?

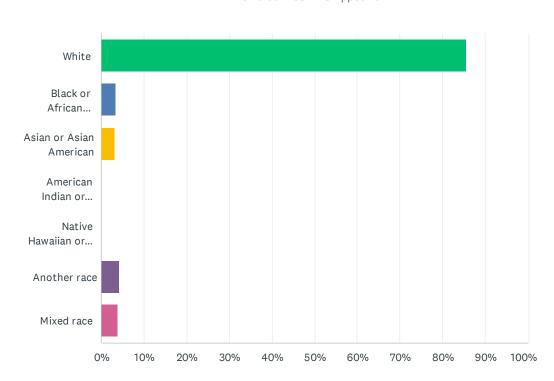




ANSWER CHOICES	RESPONSES	
Yes, Hispanic or Latino	5.19%	15
No, not Hispanic or Latino	94.81%	274
TOTAL		289

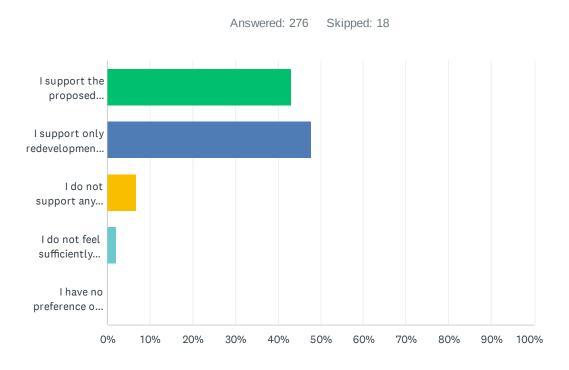
Q8 What is your race?

Answered: 288 Skipped: 6



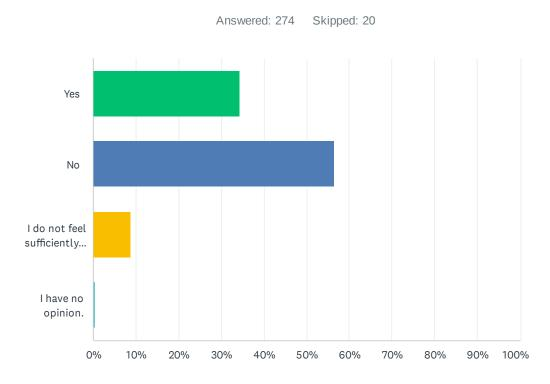
ANSWER CHOICES	RESPONSES	
White	85.42%	246
Black or African American	3.47%	10
Asian or Asian American	3.13%	9
American Indian or Alaska Native	0.00%	0
Native Hawaiian or other Pacific Islander	0.00%	0
Another race	4.17%	12
Mixed race	3.82%	11
TOTAL		288

Q9 The DC government is proposing to redevelop the Chevy Chase Community Center and Library site to construct new facilities with housing, including affordable housing. Which response below best expresses your view about the initiative?



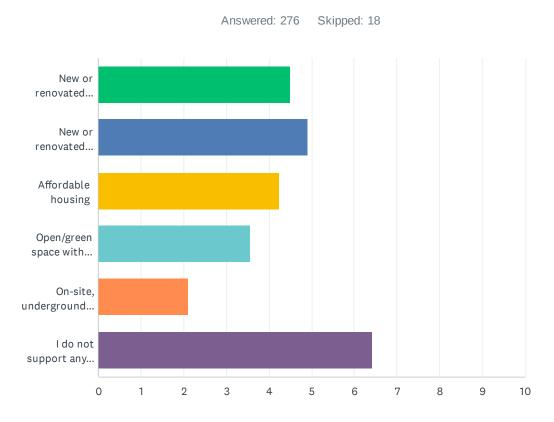
ANSWER CHOICES	RESPON	ISES
I support the proposed redevelopment of the Community Center and Library site to construct new facilities with housing, including affordable housing.	43.12%	119
I support only redevelopment of the Community Center and Library, including the option of renovating the existing facilities.	47.83%	132
I do not support any redevelopment of the site.	6.88%	19
I do not feel sufficiently informed to have a view.	2.17%	6
I have no preference on redevelopment of the site.	0.00%	0
TOTAL		276

Q10 The Community Center and Library site is public land. To create affordable housing on public land, by law DC must declare at least a portion of the property no longer needed for public use. It would then sell or lease the portion to a private developer (for-profit or nonprofit) to carry out the project, including housing. Do you support this?



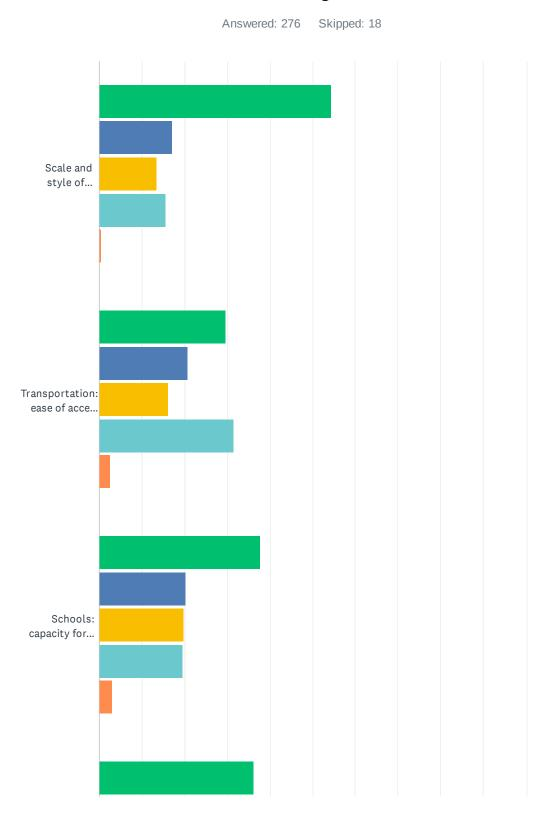
ANSWER CHOICES	RESPONSES	
Yes	34.31%	94
No	56.57%	155
I do not feel sufficiently informed to have a view.	8.76%	24
I have no opinion.	0.36%	1
TOTAL		274

Q11 If you had 15 points to give to the primary elements of a redeveloped Community Center and Library site, how would you allocate them? You can distribute the allocations however you prefer, but the total should not exceed 15. (If you no not support any redevelopment of the site, allocate all 15 points to that response.)

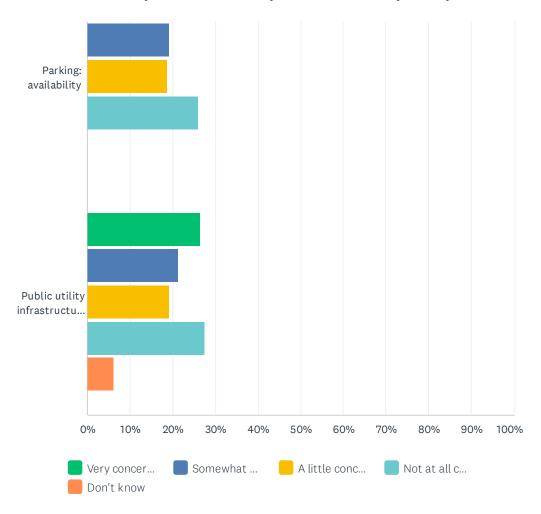


ANSWER CHOICES	AVERAGE NUMBER	TOTAL NUMBER	RESPONSES
New or renovated Community Center	5	1,099	244
New or renovated library	5	1,241	253
Affordable housing	4	620	146
Open/green space with recreational facilities	4	749	210
On-site, underground parking	2	219	104
I do not support any redevelopment of the site.	6	212	33
Total Respondents: 276			

Q12 The proposed redevelopment anticipates various public benefits: fostering social and racial equity, easing a District-wide housing shortage, enhancing neighborhood vitality, etc. At the same time, there are issues associated with any redevelopment. How concerned are you about the following?

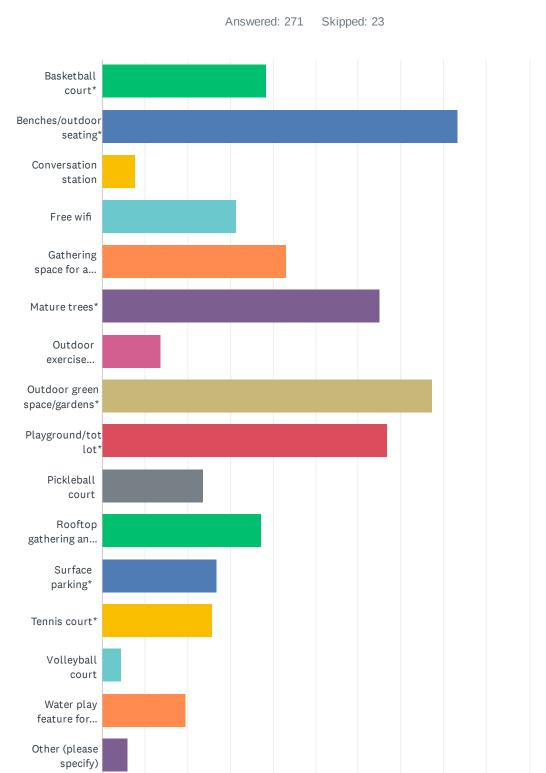


Chevy Chase Community Center and Library Survey



	VERY CONCERNED	SOMEWHAT CONCERNED	A LITTLE CONCERNED	NOT AT ALL CONCERNED	DON'T KNOW	TOTAL RESPONDENTS
Scale and style of development: consistency with neighborhood architecture and feel	54.35% 150	17.03% 47	13.41% 37	15.58% 43	0.36%	276
Transportation: ease of access to public transportation	29.71% 82	20.65% 57	16.30% 45	31.52% 87	2.54% 7	276
Schools: capacity for additional students at multiple grade levels	37.68% 104	20.29% 56	19.93% 55	19.57% 54	2.90%	276
Parking: availability	36.23% 100	19.20% 53	18.84% 52	26.09% 72	0.00%	276
Public utility infrastructure: water and sewer systems, electrical grid	26.45% 73	21.38% 59	19.20% 53	27.54% 76	6.16% 17	276

Q13 Which outdoor amenities would you most like to have in a new (or renovated) Community Center? Check up to seven. (* below denotes current amenity)



50%

60%

70%

80%

90%

100%

40%

0%

10%

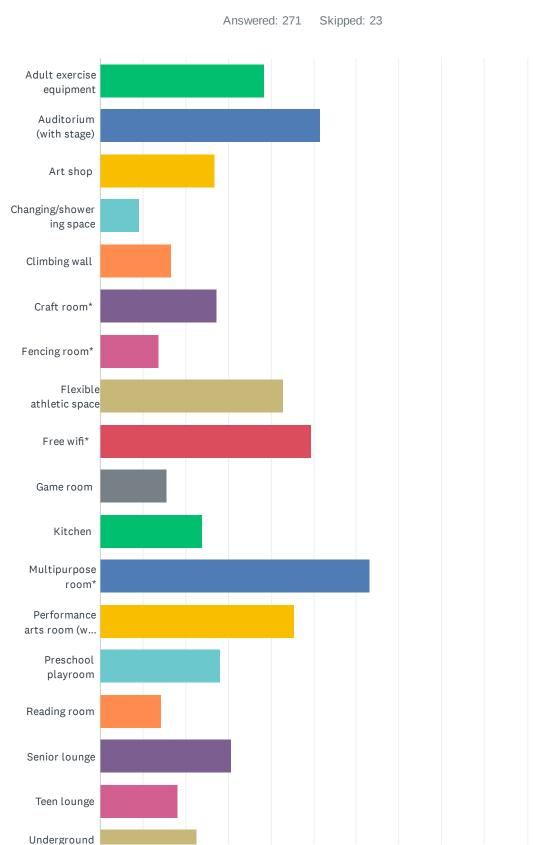
20%

30%

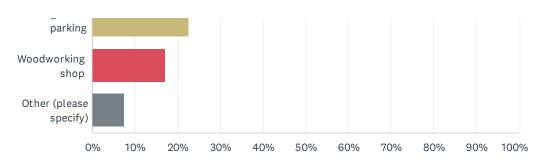
Chevy Chase Community Center and Library Survey

ANSWER CHOICES	RESPONSES	
Basketball court*	38.38%	104
Benches/outdoor seating*	83.39%	226
Conversation station	7.75%	21
Free wifi	31.37%	85
Gathering space for a program*	43.17%	117
Mature trees*	64.94%	176
Outdoor exercise equipment	13.65%	37
Outdoor green space/gardens*	77.49%	210
Playground/tot lot*	66.79%	181
Pickleball court	23.62%	64
Rooftop gathering and event space	37.27%	101
Surface parking*	26.94%	73
Tennis court*	25.83%	70
Volleyball court	4.43%	12
Water play feature for children	19.56%	53
Other (please specify)	5.90%	16
Total Respondents: 271		

Q14 Which indoor amenities would you most like to have in a new (or renovated) Community Center? Check up to seven. (* below denotes current amenity).

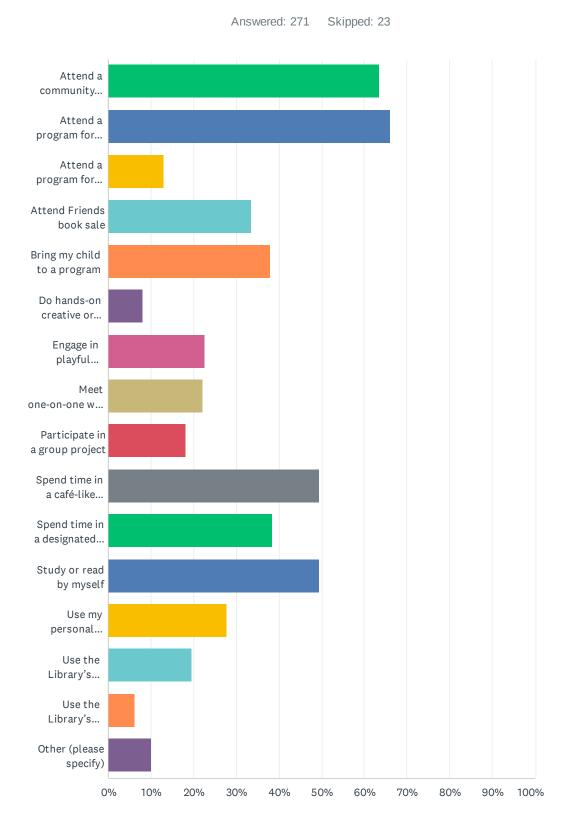


Chevy Chase Community Center and Library Survey



Adult exercise equipment 38.38% Auditorium (with stage) 51.66% Art shop 26.94% Changing/showering space 9.23% Climbing wall 16.61% Craft room* 27.31% Fencing room* 13.65% Flexible athletic space 42.80% Free wifi* 49.45% Game room 15.50% Kitchen 23.99% Multipurpose room* 63.10% Performance arts room (with wooden ballet floor)* 45.39% Preschool playroom 28.04% Reading room 14.39% Senior lounge 30.63% Teen lounge 18.08% Underground parking 22.51% Woodworking shop 16.97% Other (please specify) 7.38%	ANSWER CHOICES	RESPONSES	
Art shop 26.94% Changing/showering space 9.23% Climbing wall 16.61% Craft room* 27.31% Fencing room* 13.65% Flexible athletic space 42.80% Free wifi* 49.45% Game room 15.50% Kitchen 23.99% Multipurpose room* 63.10% Performance arts room (with wooden ballet floor)* 45.39% Preschool playroom 28.04% Reading room 14.39% Senior lounge 30.63% Teen lounge 18.08% Underground parking 22.51% Woodworking shop 16.97%	Adult exercise equipment	38.38%	104
Changing/showering space 9.23% Climbing wall 16.61% Craft room* 27.31% Fencing room* 13.65% Flexible athletic space 42.80% Free wifi* 49.45% Game room 15.50% Kitchen 23.99% Multipurpose room* 63.10% Performance arts room (with wooden ballet floor)* 45.39% Preschool playroom 28.04% Reading room 14.39% Senior lounge 30.63% Teen lounge 18.08% Underground parking 22.51% Woodworking shop 16.97%	Auditorium (with stage)	51.66%	140
Climbing wall 16.61% Craft room* 27.31% Fencing room* 13.65% Flexible athletic space 42.80% Free wifi* 49.45% Game room 15.50% Kitchen 23.99% Multipurpose room* 63.10% Performance arts room (with wooden ballet floor)* 45.39% Preschool playroom 28.04% Reading room 14.39% Senior lounge 30.63% Teen lounge 18.08% Underground parking 22.51% Woodworking shop 16.97%	Art shop	26.94%	73
Craft room* 27.31% Fencing room* 13.65% Flexible athletic space 42.80% Free wifi* 49.45% Game room 15.50% Kitchen 23.99% Multipurpose room* 63.10% Performance arts room (with wooden ballet floor)* 45.39% Preschool playroom 28.04% Reading room 14.39% Senior lounge 30.63% Teen lounge 18.08% Underground parking 22.51% Woodworking shop 16.97%	Changing/showering space	9.23%	25
Fencing room* 13.65% Flexible athletic space 42.80% Free wifi* 49.45% Game room 15.50% Kitchen 23.99% Multipurpose room* 63.10% Performance arts room (with wooden ballet floor)* 45.39% Preschool playroom 28.04% Reading room 14.39% Senior lounge 30.63% Teen lounge 18.08% Underground parking 22.51% Woodworking shop 16.97%	Climbing wall	16.61%	45
Flexible athletic space 42.80%	Craft room*	27.31%	74
Free wifi* 49.45% Game room 15.50% Kitchen 23.99% Multipurpose room* 63.10% Performance arts room (with wooden ballet floor)* 45.39% Preschool playroom 28.04% Reading room 14.39% Senior lounge 30.63% Teen lounge 18.08% Underground parking 22.51% Woodworking shop 16.97%	Fencing room*	13.65%	37
Game room 15.50% Kitchen 23.99% Multipurpose room* 63.10% Performance arts room (with wooden ballet floor)* 45.39% Preschool playroom 28.04% Reading room 14.39% Senior lounge 30.63% Teen lounge 18.08% Underground parking 22.51% Woodworking shop 16.97%	Flexible athletic space	42.80%	116
Kitchen 23.99% Multipurpose room* 63.10% Performance arts room (with wooden ballet floor)* 45.39% Preschool playroom 28.04% Reading room 14.39% Senior lounge 30.63% Teen lounge 18.08% Underground parking 22.51% Woodworking shop 16.97%	Free wifi*	49.45%	134
Multipurpose room* Performance arts room (with wooden ballet floor)* Preschool playroom Reading room Senior lounge Teen lounge Underground parking Woodworking shop 63.10% 45.39% 45.39% 45.39% 28.04% 14.39% 14.39% 14.39% 28.04% 14.39% 14.39% 16.97%	Game room	15.50%	42
Performance arts room (with wooden ballet floor)* Preschool playroom Reading room Senior lounge Teen lounge Underground parking Woodworking shop 45.39% 46.97%	Kitchen	23.99%	65
Preschool playroom Reading room Senior lounge Teen lounge Underground parking Woodworking shop 28.04% 14.39% 14.39% 28.04% 14.39% 14.39% 16.97%	Multipurpose room*	63.10%	171
Reading room Senior lounge Teen lounge Underground parking Woodworking shop 14.39% 14.39% 20.63% 18.08% 18.08%	Performance arts room (with wooden ballet floor)*	45.39%	123
Senior lounge 30.63% Teen lounge 18.08% Underground parking 22.51% Woodworking shop 16.97%	Preschool playroom	28.04%	76
Teen lounge 18.08% Underground parking 22.51% Woodworking shop 16.97%	Reading room	14.39%	39
Underground parking 22.51% Woodworking shop 16.97%	Senior lounge	30.63%	83
Woodworking shop 16.97%	Teen lounge	18.08%	49
Woodworking Shop	Underground parking	22.51%	61
Other (please specify) 7.38%	Woodworking shop	16.97%	46
	Other (please specify)	7.38%	20
Total Respondents: 271	Total Respondents: 271		

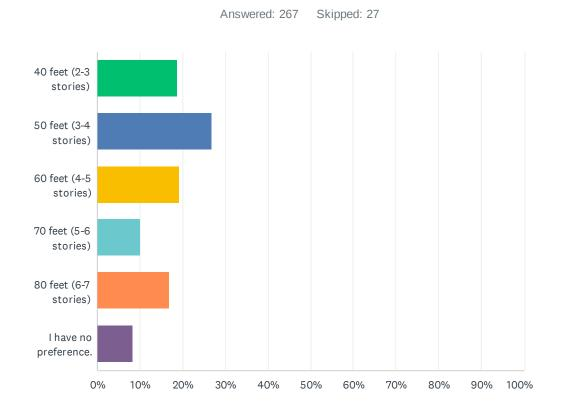
Q15 The design features for a new (or renovated) Library would depend on your use. How do you envision using a redesigned library (in addition to checking out a book)? Check up to seven.



Chevy Chase Community Center and Library Survey

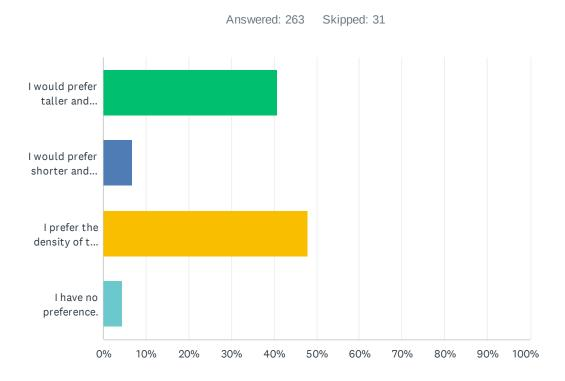
ANSWER CHOICES	RESPONSES	
Attend a community meeting	63.47%	172
Attend a program for adults	66.05%	179
Attend a program for teens	12.92%	35
Attend Friends book sale	33.58%	91
Bring my child to a program	38.01%	103
Do hands-on creative or productive activities by myself	8.12%	22
Engage in playful learning with my child	22.51%	61
Meet one-on-one with a colleague or tutor for focused work	22.14%	60
Participate in a group project	18.08%	49
Spend time in a café-like conversational space	49.45%	134
Spend time in a designated quiet reading room	38.38%	104
Study or read by myself	49.45%	134
Use my personal computer	27.68%	75
Use the Library's computer desktop	19.56%	53
Use the Library's laptop	6.27%	17
Other (please specify)	9.96%	27
Total Respondents: 271		

Q16 What is the maximum building height you would support for the Community Center and Library site?



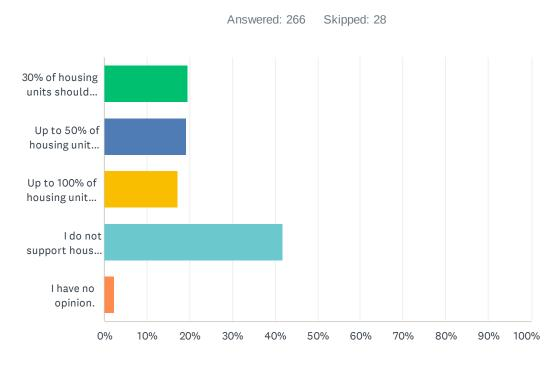
ANSWER CHOICES	RESPONSES	
40 feet (2-3 stories)	18.73%	50
50 feet (3-4 stories)	26.97%	72
60 feet (4-5 stories)	19.10%	51
70 feet (5-6 stories)	10.11%	27
80 feet (6-7 stories)	16.85%	45
I have no preference.	8.24%	22
TOTAL		267

Q17 As to the density of the site, which would you prefer? (Trade-offs are inevitable in redeveloping the Community Center and Library site to incorporate housing.)



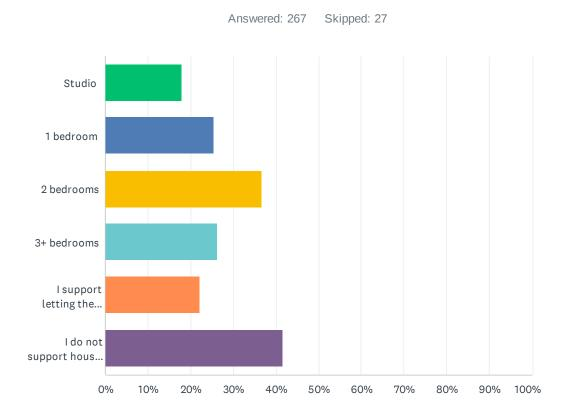
ANSWER CHOICES	RESPONSES	
I would prefer taller and narrower buildings with more open/green space.	40.68%	107
I would prefer shorter and wider buildings with less open/green space.	6.84%	18
I prefer the density of the Community Center and Library site just as it is.	47.91%	126
I have no preference.	4.56%	12
TOTAL		263

Q18 If the Community Center and Library site is redeveloped with housing, how much of the housing do you believe should be affordable? As noted, the City has indicated 30% would be the minimum.



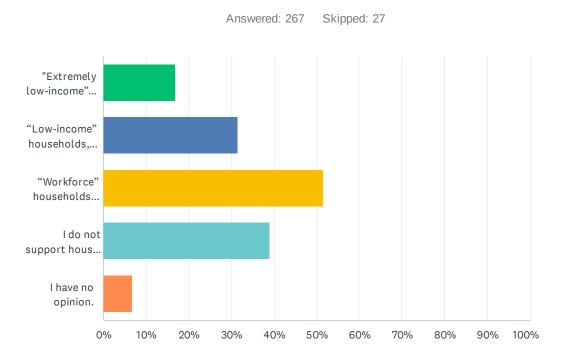
ANSWER CHOICES	RESPONSES	
30% of housing units should be affordable.	19.55%	52
Up to 50% of housing units should be affordable.	19.17%	51
Up to 100% of housing units should be affordable.	17.29%	46
I do not support housing at the Community Center and Library site.	41.73%	111
I have no opinion.	2.26%	6
TOTAL		266

Q19 What are your preferences for the types of affordable housing units for the proposed redevelopment of the Community Center and Library site? Note: Affordable housing in the District is open to individuals and families alike. However, the mix of housing units will determine relative availability. (Check all that apply.)



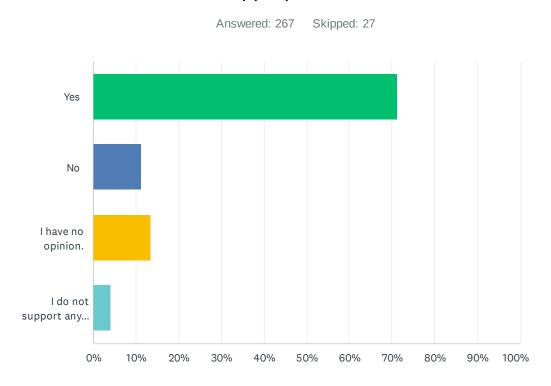
ANSWER CHOICES	RESPONSES	
Studio	17.98%	48
1 bedroom	25.47%	68
2 bedrooms	36.70%	98
3+ bedrooms	26.22%	70
I support letting the developer decide the types of housing units based on market factors.	22.10%	59
I do not support housing at the Community Center and Library site.	41.57%	111
Total Respondents: 267		

Q20 If the Community Center and Library site is redeveloped with affordable housing, which in your view should be the primary populations served? As noted above, the median family income in the DC area is \$152,100 for a family of four and \$106,400 for a single-person household. (Check all that apply).



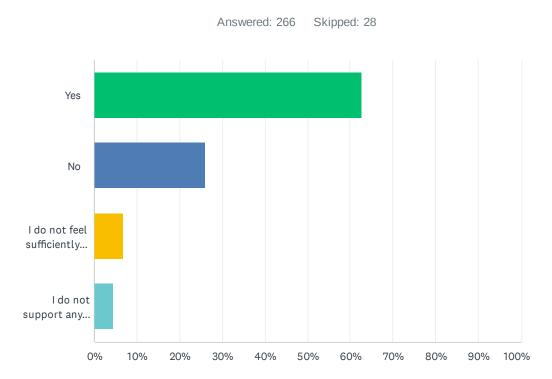
ANSWER CHOICES	RESPON	ISES
"Extremely low-income" households, earning up to 30% of median family income.	16.85%	45
"Low-income" households, earning up to 50% of median family income.	31.46%	84
"Workforce" households (including teachers, firefighters, police officers), earning up to 80% of median family income.	51.69%	138
I do not support housing at the Community Center and Library site.	38.95%	104
I have no opinion.	6.74%	18
Total Respondents: 267		

Q21 The existing Community Center includes offices for the Advisory Neighborhood Commission. A new or renovated Community Center could include these offices as well as space for other non-commercial community groups. Do you believe providing space for such organizations would be appropriate?



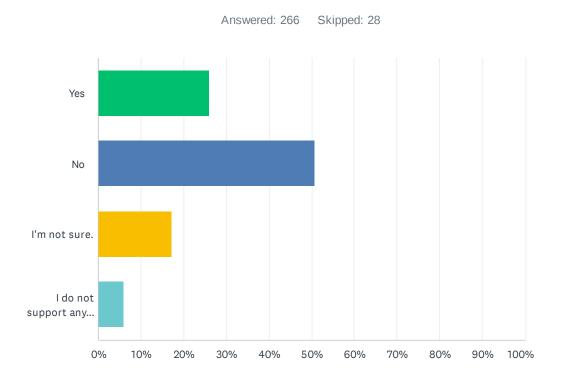
ANSWER CHOICES	RESPONSES	
Yes	71.16%	190
No	11.24%	30
I have no opinion.	13.48%	36
I do not support any redevelopment of the Community Center and Library site.	4.12%	11
TOTAL		267

Q22 A new or renovated Community Center could also include limited retail such as a café. Would you support this?



ANSWER CHOICES	RESPONSES	
Yes	62.78%	167
No	25.94%	69
I do not feel sufficiently informed to have a view.	6.77%	18
I do not support any redevelopment of the Community Center and Library site.	4.51%	12
TOTAL		266

Q23 If underground parking were provided at the Community Center and Library site, would you use it?



ANSWER CHOICES	RESPONSES	
Yes	25.94%	69
No	50.75%	135
I'm not sure.	17.29%	46
I do not support any redevelopment of the Community Center and Library site.	6.02%	16
TOTAL		266

Q24 Finally, is there an issue you feel is important that we did not ask about, or do you have a comment you wish to make? (100 character limit)

Answered: 136 Skipped: 158